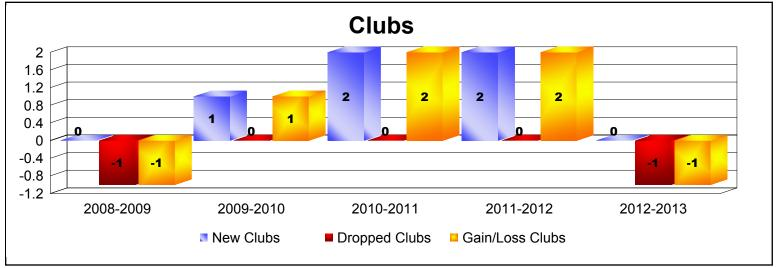
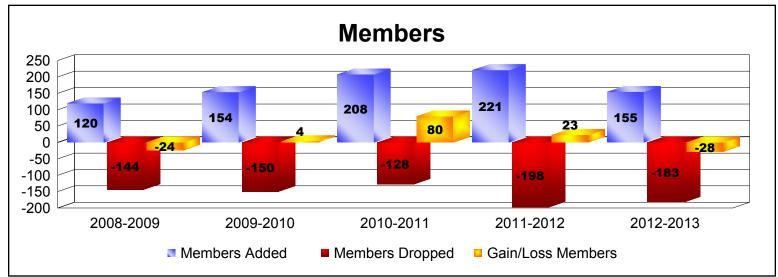
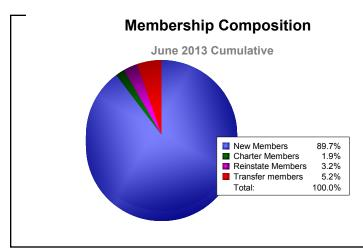
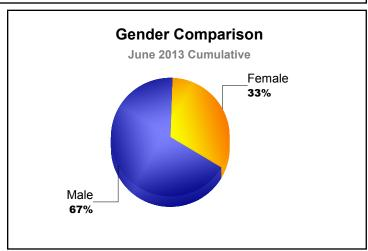
District A 3 As of June 2013 Cumulative

Year	New Clubs	Dropped Clubs	Gain/ Loss Clubs	New Members	Charter Members	Reinstate Members	Transfer Members	Total Member Added	Total Members Dropped	Gain/ Loss Members
2008-2009	0	-1	-1	103	0	2	15	120	-144	-24
2009-2010	1	0	1	128	21	1	4	154	-150	4
2010-2011	2	0	2	128	61	3	16	208	-128	80
2011-2012	2	0	2	153	43	6	19	221	-198	23
2012-2013	0	-1	-1	139	3	5	8	155	-183	-28
Average	1	0	1	130	26	3	12	172	-161	11









MBR0065 Page 1 of 1 9/12/2013 11:21:29AM